Newspaper and Journalism

Grade Levels: 9-12



Subject Areas: Journalism, Humanities, Graphic Design, Digital Media, Yearbook, and Newspaper

Learning Objectives

Students will learn about:

- The history of journalism and newspaper publishing in early America
- The history of newspaper journalism in modern United States
- Changes in the newspaper front page layout and advertisement design

Students will learn to:

- Use primary and secondary sources, including original artifacts, to discuss the importance of word choice
- Identify the history and development of American journalism through people and events
- Demonstrate an understanding of the different forms of media and the different types of journalistic writing

Lesson Details

- 1. Pre-arrival lesson options: Vocabulary choice board and word search
- 2. Main lesson: Two Activities that can be completed before or after the visit to enrich activities and information during the field trip to The Printing Museum. Activities includes creating Newspaper title, interviewing an icon and organizing/writing a front page.
- 3. Post-visit lesson options: discussion/reflection questions.

Vocabulary words associated with lesson:

printing press, movable type, freedom of speech, editor, reporter, headline, propaganda, banner (for newspapers), slogan, advertising, primary source, secondary source, lithography, typewriter

Applicable TEKS*

Journalism: 1.A; 2.A-B; 3.L; 4.A-E; 5.A-D


Graphic Design and Illustration I: 1.E; 2.A-B; 3.A-G, 6; 9.B; 9.D-E; 11; 12.A-C; 13.A-D; 15.A-H

Graphic Design and Illustration II: 1.C-E; 2.A-B; 9.A-C

Advanced Journalism-Yearbook and Newspaper: 1.A-E; 3.A-C; 4.E-J


Vocabulary Illustration Name: _____

For each section write the vocabulary word in the banner, define it or, use the word in a sentence on the lined portion. Then draw a picture of the meaning in the frame provided.



Vocabulary Illustration Name: _____

For each section write the vocabulary word in the banner, define it or, use the word in a sentence on the lined portion. Then draw a picture of the meaning in the frame provided.



Word Search

Name:

Solve the word search below, using the word bank at the bottom. Hint: the word may be backwards or diagonal. If you are unsure of what a word means, feel free to ask during the tour or reference the glossary!

Ι	Р	D	Ν	L	Ι	D	G	L	R	V	Ι	Р	В	S	C	U	Ε	Χ	S	Ε	S	В	В	Ε
U	Ν	S	G	0	Q	D	Ν	Ε	В	Χ	Ε	Α	0	W	Н	Ι	C	Р	C	F	Z	В	R	L
W	C	Χ	Α	Ν	Ι	Υ	Τ	W	V	В	Ν	Р	Н	K	Ν	В	Ι	Ν	Υ	В	D	Ε	Z	R
R	Т	Χ	G	G	Z	Т	Α	V	Ι	G	R	Ε	М	М	Т	D	Р	R	S	Т	W	W	W	Μ
W	F	C	U	L	Ε	F	Α	R	S	М	L	R	Υ	J	Μ	0	0	Τ	Τ	Υ	0	L	Υ	V
Ε	K	R	Τ	S	C	J	C	Ν	Т	Υ	Р	Ε	W	R	Ι	Τ	Ε	R	J	Н	0	N	K	0
Ι	Α	Χ	Ε	Т	Ι	S	W	N	Ι	Χ	C	В	L	Q	R	G	Ι	Z	U	Р	W	В	Ι	Μ
N	Α	Р	N	Μ	0	N	0	R	В	М	D	Υ	Н	Z	S	Χ	Z	G	V	Α	K	N	0	L
Р	Υ	J	В	Ε	L	Q	Р	U	U	G	U	F	Χ	S	U	V	Y	0	Р	R	Χ	Т	L	J
Т	R	Q	Ε	Ι	G	0	N	Ι	М	Н	Α	L	G	S	R	W	V	Z	Χ	G	R	N	Q	S
Z	0	Υ	R	Υ	В	K	J	Α	В	C	Υ	L	L	D	Υ	Α	K	J	М	0	Υ	Z	V	S
L	F	F	G	Т	Н	В	Q	U	S	М	Z	V	0	Ι	Р	G	Ι	U	Χ	Н	V	Α	W	L
Z	Ε	N	G	Ε	R	Ε	D	Ι	S	D	Α	0	R	В	Α	V	Ι	G	R	Т	K	D	Ι	D
L	K	М	Ι	Р	В	Ι	М	Τ	N	Ι	R	Р	U	Α	Р	F	В	G	Z	Ι	L	В	Ι	R
Α	Ε	Υ	Α	Ι	W	Ι	Χ	Υ	Q	L	Н	W	W	C	М	Ε	R	V	Α	L	K	K	K	Н
Υ	G	В	В	Ν	L	Т	В	Р	N	Р	0	C	Ι	0	Q	F	Ι	W	N	U	L	W	Ι	Υ
J	C	Τ	Ι	Ε	U	Р	Υ	В	G	Α	Z	Т	Α	Н	Q	K	F	L	В	R	Н	Z	Τ	N
V	J	W	0	L	Z	S	М	М	В	Χ	Ν	C	Р	Ε	Ε	G	J	L	W	Χ	F	U	R	Ε
Q	В	L	N	В	S	Z	C	L	Р	V	D	Q	Ε	Z	Z	Q	Χ	Т	Χ	F	В	U	R	S
U	Ι	В	U	Υ	S	0	K	R	Α	Α	F	В	Н	Р	Z	Р	L	V	Н	V	K	Ι	Ε	Ι
Т	Ε	C	G	Ε	K	Υ	K	Q	Ι	Ι	Ν	K	L	Р	R	J	F	S	Н	S	0	U	Χ	K
F	Υ	Ι	Q	Α	W	N	N	М	0	Р	Ν	Q	Н	F	V	D	Ι	Н	C	Ε	В	Z	Т	Ε
Q	Χ	Ε	Q	Z	U	D	J	L	U	D	Т	М	D	Χ	K	Α	K	L	Z	V	М	В	Α	K
J	Χ	Ε	Ε	G	V	W	D	U	G	V	0	Т	Z	Χ	Χ	G	G	Ι	G	0	F	Q	Τ	Z
Р	V	Н	F	0	0	S	K	Τ	U	Χ	Ν	V	Q	Ι	Ν	В	K	Υ	Н	Ε	Χ	Α	М	0

Typesetter
Linotype
Lithography
Typewriter
Gutenberg
Paper

Papyrus
Bangs
Scribe
Manuscript
Illumination
Print

Facsimile Broadside Zenger Libel Tympan

Creating Your Own Newspaper

Name:

Follow the activities to create your own newspaper name and articles. Below, you are first going to create your own Newspaper Title. Many newspaper titles fall into one of the several categories and start by stating the place that the newspaper is from. Use the formula below to create your own and get creative!

Country
State
City/Town
Neighborhood
School or Mascot
Religious Group
Community

Postal Service

Post, Mail, Express, Carrier, Courier, Direct, Messenger

Free Speech/Politics

Advocate, Voice, Citizen, Union Constitution, Leader, Republic

Record Keeping

Journal, Record, Chronicle

Inquiry

Banner, Examiner, Inquirer

Solar System

Sun, Star, Meteor, Mercury, Planet, Globe, World, Universe

Communication

Dispatch, Pilot, Telegraph, Tabloid, Press, Radio

Public Announcement

Appeal, Call, Herald, Tribune

Up-datedness

Brief, Bulletin, Discovery, Forum, Ledger, Review, Monitor

Time

Call, Current, Daily, Minute, Times, Today, Standard, Life Record, Weekly, Pioneer

Commerce

Enterprise, Advertiser, Variety

Seeing/Light

Observer, Recorder, Reflector, Signal, Beacon, Spectator, Light, Oracle, Visionary, Eye

Other Ideas

Acorn, Breeze, Bugle, Echo, Bird, Golden, Guide, Guardian

Animals

Examples

Postal

The Daily Mail, The Daily Express, The Washington Post

Politics or Free speech

The Advocate, The Citizen, The Village Voice, The Atlanta Constitution, Arizona Republic, The Arkansas Democrat

· Record-Keeping

The Journal, The Houston Chronicle, The Record

Inquiry

The Philadelphia Inquirer, The San Francisco Examiner

Solar System

The Baltimore Sun, The Kansas City Star

Animals

The Sacramento Bee, The Berkshire Eagle

Communication Technology

The Saturday Press, the Telegraph

"Up-datedness"

The Bulletin, The Columbus Dispatch, The Hartford Courant

Time

The Morning Call, The Evening Standard, The Hour The New York Times, The Age

Public Announcement

The Herald, The Tribune, The Sentinel

Commerce

The Daily Advertiser, The Press-Enterprise

• The World

The Boston Globe, The Daily Planet

Seeing


The Observer, The Spectator, The Daily Mirror

Light

The Akron Beacon, Point Reyes Light, The Fort Leavenworth Lamp

Understanding Layout

At The Printing Museum, we have a collection of several historical local newspapers. Below, write the correct terminology and definition to the number/boxed portion. As you go through the museum, take note of the historical headlines throughout printing history in the designated box. You can also go to *printingmuseum.org/virtual-tour/* to view our historical titles, too.



Interviewing an Icon

One important aspect of journalism is interviewing important figures in order to establish the necessary facts and perspectives for a story. Using the interview questions provided below, imagine how a significant figure from history would respond to these questions. You could interview important colonial printers like John Peter Zenger, Samuel Bangs, or Benjamin Franklin, or female investigative journalists such as Ida Tarbell. Even Johannes Gutenberg himself is available! In order to answer these questions from the perspective of your interviewee, please reference the discussion sections and your museum visit or research your icon. Feel free to be creative!



- 1. What years were you active in your field?
- 2. Where did you live (region/country)?
- 3. What was your profession? How was printing relevant to your career or actions?
- 4.What accomplishment are you most proud of?
- 5. What development in printing (such as movable type, or the typewriter) was most important to your work?
- 6. Any final thoughts as we finish this interview? Alternative option: Create your own question and response here:

Houston, Texas The Printing Museum

CREATING YOUR OWN NEWSPAPER!

Using all the information you learned, you are going to write your own story and add the finishing touches. Above, create your own design with your own typography of the newspaper name you created earlier. On the right, use your interview with an icon to write a small lead. Below, write a small news article about something important that is going on in your community or in the nation and draw a photo to support it. At the bottom, create two advertisements for modern items that mimic historical styles and wording.

HEAULINE	
By:	
	

_			
Г			

By:	 	 	

WE GOT THE BEAT!



SPORTS

A beat is indepth reporting on a particular issue or subject.

Circle THREE topics/beats that

you like to read or write.

AGRICULTURE ENVIRONMENT HEALTH & MEDICINE COMMUNITY INFO. TRANSPORTATION **CRIME** HEALTH

ENVIRONMENT EDUCATION

ENTERTAINMENT

MUSIC FOOD

TECHNOLOGY

ART

BUSINESS

POLITICS

Post-Visit Discussion

Use the questions below to prompt discussion and reflection after the museum trip. If you would like, you could also encourage students to choose one question to respond to with a written paragraph below.

- 1. What was your favorite exhibit?
- 2. What's one thing you learned from the activities?
- 3. What's one thing that surprised you?
- 4. Is there anything you wished you could have seen more of?
- 5. Why do you think the development of writing was so important to developing civilization?
- 6. How do you think literacy rates affected the spread of information?
- 7. What was the impact of the Gutenberg press? Why was it so important?
- 8. Why were journalists and printers so important in Colonial America and Texas?
- 9. Why were colonists resistant to taxes such as the Stamp Act?
- 10. Do you think the American Revolution could have occurred without journalists and printers?
- 11. How was the suffragist movement impacted by journalists and printing?
- 12. Which invention or development in journalism and printing do you believe is the most important and why?